Ovulation Time Calculation Software Based on Pascal Language

Wisnu Kartika^{*1}, Fariskha Novi Fauziah², Ahmad Syaifudin³

^{1,2,3}Department of Medical Electronics, Faculty of Vocational and Universitas Muhammadiyah Yogyakarta Jl. Brawijaya, Tamantirto, Kasihan, Bantul, +62 274 387 656 ext 455. *Corresponding author, e-mail: wisnu2007@umy.ac.id

Abstract – On this time, it is many used devices for all of activity. On the daily life like watching tv, listening a radio, cooking with a stove and heating the water. All of that now use an embedded system, a small computing devices. In this era, many marriage couple who marry on the young age but they don't have much knowledge about marriage and ovulation. Ovulation is important for young marriage couple. Ovulation time is used for determine the time to us when we plan a time to have a baby. To determine the time for ovulation time using a method called ovulation method. Using this method we make a software. By using Delphi we can make a software which can calculate the time. It is very interesting. **Copyright © 2017 Universitas Muhammadiyah Yogyakarta- All rights reserved.**

Keywords: Ovulation Time, Delphi, Pascal Programming

I. Introduction

On this time, PC is changed by microcontroller for the embedded system. Embedded system is a system computer which has a special function which consist electric system, mechanical and software with limited computation with real time [1]. Ovulation time is also become a calculating for the young marriage couple [2]. There are young marriage couple who has not understand how it is important to know the fertile time and ovulation peak. If the the young marriage couple know this knowledge, it will easy to determine when ovarium is ovulated [3]. The background of this research is the knowledge of ovulation calculation and ovulation time is seldom to be talked [4]. So this knowledge is only known by medical people like midwifery and woman. This problem can be solved with making a simple software which can determine when the ovulation time occur. In this research, we propose a scheme by making a ovulation calculation software. This paper consists several parts. The explanation of literature review and research method will be explained on this paper. The conclusion will be shown in the last section.

II. System Design

The *Haid* time is started on the first day when the uterus has disintegrated and go out with blood from vagina. On the *haid* time, ovum will develop in ovarium. When the ovum has mature, the ovarium will free that ovum, that phenomenon is called ovulation [5].Generally, the ovulation happens 12 to 14 days before the next first *haid* day [6]. Actually, the day when ovulation is happened are depend on haid cycle on a woman [7]. If she has short cycle, for instance only 22 days, so the ovulation only can happen after the *haid* time is ended [8]. *Fertil* time a woman is 12 to 16 [9].

Borland Delphi 7 is a software Integrated Development Environment (IDE) which use a Pascal Language as basic language. Borland Delphi 7 has visualization which enough easy for user to make a software which is used Graphic User Interface (GUI). GUI is a kind of interface which is used user to interact with electronic devices (like a computer, handphone, etc.) which not a text.

Integrated Development Environment (IDE) is a part which display the interface and tools. There are several part of this IDE that is

1. Welcome Page

2. Forms

Copyright © 2017 Universitas Muhammadiyah Yogyakarta - All rights reserved

- 3. Designer Surface
- 4. Tool Palette
- 5. Object Inspector
- 6. Object Repository
- 7. Project Manager
- 8. Data Explorer
- 9. Code Editor
- 10. To-Do Lists

TABLE I A Simple of Object Inspector [10]			
Komponen	Properti	Nilai	
Label1	Caption	Make A Soft	ware
	Font	Times	New
		Roman/Bold	/20pt
Label2	Caption	Wisnu	
	Font	Times	New
		Roman/Bold	/14pt
Button1	Caption	Tampil	•
Button2	Caption	Sembunyi	
Button3	Caption	Tutup	
Label1	Caption	Make A Soft	ware
	Font	Times	New
		Roman/Bold	/20pt

 TABLE II

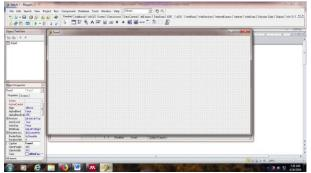
 ARITHMATIC OPERATOR [10]

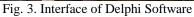
Operator	Operation	Data Type	Result Type
+	Add	Integer	Integer
		Real	Real
-	Substract		
*	Multiply		
/	Division		
Div	Pembagian		
	Bulat		
Mod	Modulo	Integer	Integer





Fig. 2. Simulation Program Result





AutoScroll True AutoScroll False BOMAde bulletToPight Borderions (b5ystemMen BorderVidth 0 Capton Form1 ClientHeight 442 ClientWidth 912 Color ClientReac =	Form1	TForm1	·
ActiveControl Align allNone AlphaBlend/Al 5ale AlphaBlend/Al 255 Blanchors (AlkLett.kf.op Aud5coll Tue Aud5coll Tue BorderCone blsystemMen BorderCone blsystemMen BorderVath 0 Caption Form1 ClientHeight 442 ClientWidth 912 Color ClientFace +	Properties Eve	ents	
Align allVone AlphaBlendVak 255 B/anchors (al.Lett.ak.Top AutoSciol Tue AutoSciol Tue B/DMode bulletTofight B/DMode bulletTofight	Action		
AbpaBlend False AlphaBlendVal 255 Banchors (AlkeltakTop AutoSize Banchors (BalkettakTop AutoSize BoMode bolletToRight BorderStyle biSizeable BorderVidt 0 Caption Form1 ClientHeight 442 ClientWidth 912 Color ClientRear + ClientRear + ClientRear ClientRear + ClientRear + ClientRear ClientRear + ClientRear	ActiveControl		ī
AlphaBlend False AlphaBlendVal255 @Anchors [4kLetkAlop Aux05cn0] Tue Aux05cn0 Tue Aux05cn0 False DibMode buLet1F0Rjst @Bodestybe boStaeable Bodestybe boStaeable Bodestybe boStaeable Bodestybe Alpha Bodestybe Alpha Bodestybe and alpha Bodestybe an	Align	alNone	
BArchors [akLett.akTop AutoSize Fale BDMdode bdLettToflight BorderLong bbSystemMen BorderStyle btSizeable BorderVidh 0 Caption Form1 ClientHeight 442 ClientWidth 912 Color □clBtnFace ~	AlphaBlend		
AutoSizel True AutoSize False B/DiMode bdLeftToRight B/orderLcons (b/SystemMen B/order/Vidth 0 Caption Form1 ClertHeight 442 ClientWidth 912 Color Clart ClertRace =	AlphaBlendVal	255	
AutoSize False BiDiMode bdLeft/CRight BorderLoom, bloSystemMen BorderStyle bsSizeable BorderVridth 0 Caption Form1 ClertHeight 442 ClertWridth 912 Color ClBtnFace ~	Anchors	[akLeft,akTop	
BiDiMode bdLeftToRight BorderStyle bsSizeable BorderVidt 0 Caption Form1 ClientHeight 442 ClientWidth 312 Clor ClientRace =	AutoScroll	True	
BorderIcons biSystemMen BorderStyle bsSizeable BorderWidth 0 Caption Form1 CientHeight 442 ClientWidth 912 Color □ clBtnFac: ▼	AutoSize	False	
BorderStyle bsSizeable BorderWidth 0 Caption Form1 ClientHeight 442 ClientWidth 912 Color ClBnFac.	BiDiMode	bdLeftToRight	
BorderWidth 0 Caption Form1 ClientHeight 442 ClientWidth 912 Color CIBtnFac	⊞Borderlcons	[biSystemMen	
Caption Form1 ClientHeight 442 ClientWidth 912 Color ClBtnFact	BorderStyle	bsSizeable	
ClientHeight 442 ClientWidth 912 Color CIBthFac	BorderWidth	0	
ClientWidth 912 Color ClBtnFac	Caption	Form1	
Color CIBtnFac -	ClientHeight	442	
······	ClientWidth	912	
	Color	CIBtnFac	-
All shown	All shown		
			-

Fig. 4. Object Inspector

Standard Additional Win32 System I	Data Access Data Controls dbExpress Da	ataSnap BDE ADO InterBase	WebServices InternetExpress Internet V
🖹 🖬 🖏 A 💵 📄	• 🗷 • 📲 🗃 === 🗂 🚞		

Fig. 5. Icon To Make A Component

File	Edit Search View Proje	ct F	lun Component
Í	New +	đ	Application
1 🔊	Open	ø	CLX Application
2	Open Project Ctrl+F11		Data Module
01	Reopen +		Form
8 🔒	Save Ctrl+S		Frame
	Save As	P	Unit
- 93	Save Project As	43	Other
	Save All Shift+Ctrl+S		
D .,	Close		
0	Close All		
8	Use Unit Alt+F11		
	Print		
		E 0.0	

Fig. 6. A Step to Make A New Project



Fig. 7. Interface

Copyright © 2017 Universitas Muhammadiyah Yogyakarta - All rights reserved

Journal of Electrical Technology UMY, Vol. 1, No. 3

procedure TForm1.Button2Click(Sender: TObject); begin Edit1.Clear; Edit2.Clear;

Fig. 8. Clear Function

procedure TForml.ButtonlClick(Sender: TObject); var a,b,c,d,e,f,g:integer; begin a:=StroInt(Editl.Text);

Fig. 9. Input The Data

g:= e - 30; Edit2.Text:=InttoStr(f); Edit3.Text:=InttoStr(g); Edit4.Text:=InttoStr(c);

Fig. 10. Output and Display

III. Experiment

This software is made in a version. The version is on Borland Delphi. On the previous research who is done [5] using Android application. The application can show the date in real time and can calculate the time of fertile time and remark it on a calendar. This is very important to know the date in a calendar and to determine what day which they need to wait in to the proper date. Our research is simple and applicable. The advantage of our research is the software can be applied in the cross platform. The application can be run on Windows, Macintosh, and Linux (Ubuntu). Our research also include fertile time. This research using the open source software so it can be tried by much researcher or students.

IV. Methodology and Result

The explanation using Borland Delphi 7 will be explained on this section.

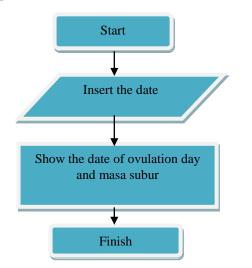


Figure 11 Flowchart of Process Program Running

Copyright © 2017 Universitas Muhammadiyah Yogyakarta - All rights reserved

This section we use several component like four Edit and eight Label and two Button. The command we use InttoStr and StrtoInt.

This is the explanation of the source code. We insert the date and then press the Tekan button so it will display ovulation peak and the range of masa subur.

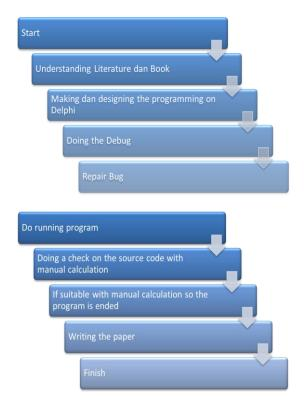


Figure 12 Flowchart of the Research Method

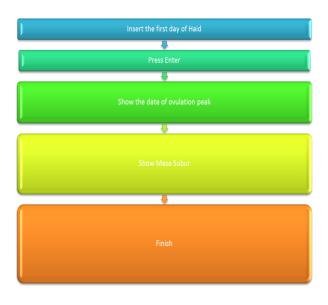


Figure 13 User Manual of Delphi

Journal of Electrical Technology UMY, Vol. 1, No. 3

TABLE III Data Type [11]

Туре	Memory Size	Notes
int	4 byte	declare integer between -2147483648 and +2147483647 if it is implemented with 4 byte
float	4 byte	declare real number with low accuracy (7 digit). Variable with this accuracy can accommodate number between 10 ⁻³⁸ to 10 ³⁸ .
double	8 byte	declare real number with low accuracy (16 digit). Variable with this accuracy can accommodate the number between 10^{-308} to 10^{308} .

with 1 byte = 8 bit.

V. Conclusion

Our conclusion is with this software we can determine a time of peak ovulation. This software can help usual people who has marriage.

Appendix

Appendixes, if needed, appear before the acknowledgment.

Acknowledgements

This work was supported by Universitas Muhammadiyah Yogyakarta. We say thankful to my mother and my wife and our friends who help me to make this paper.

References

- [1] A. Bejo, *Rahasia Kemudahan Bahasa C dan CVAVR*. Graha Ilmu, 2008.
- [2] M. Burkhart, S. S. M. L. De, and V. M. Lampreeht, "Effectiveness of a Standard-Rule Method of Calendar Rhythm Among Mayan Couples in Guatemala.pdf," *International Family Planning Perspectives*, vol. 26, pp. 131–136.

- [3] M. Arevalo, I. Sinai, and V. Jennings, "A Fixed Formula to Define the Fertile Widow of the Menstrual Cycle as the Basis of a Simple Method of Natural Family Planning."
- [4] D. Scutt and J. T. Manning, "Symmetry and ovulation in women," vol. 11, no. 11, pp. 2477– 2480, 1996.
- [5] S. F. Atika, M. Yunus, and L. A. Primandari, "Aplikasi Penghitung Masa Subur Wanita Berbasis Android," *Seminar Nasional Sistem Informasi 2017 Fakultas Teknologi Informasi UNMER Malang*, no. September, pp. 699–708, 2017.
- [6] D. A. Lupinska and D. M. J, "A Comparison of Popular Fertility Awareness Methods to a DBN Model of the Woman' s Monthly Cycle," Sixth European Workshop on Probabilistic Graphical Models, 2012.
- [7] E. M. Sitompul, *Panduan Pintar Menghitung Masa Subur*. Jakarta: Kunci Aksara, 2015.
- [8] R. J. Fehring, "New Low- and High-Tech Calender Methods of Family Planning," *Journal* of Midwifery & Women's Health, 2005.
- [9] Y. Puspita, *Panduan Cepat Mendapatkan Buah Hati*. Jogjakarta: Stiletto Book, 2016.
- [10] Pujianto, *Praktis Belajar Borland Delphi 8.0 Bagi Pemula*. Graha Ilmu, 2007.
- [11] A. Kadir, *From Zero to A Pro Pemrograman C*. Penerbit Andi, 2015.

Authors' information

The photographs, names, the vitae, the affiliation and the research interests of the authors should be given at the end of the paper.

The photo must be 2.45 cm x 2.45 cm. The text (9 pt) wrapping style must be around the frame.



Wisnu Kartika was born on Yogyakarta May 12th 1989. He graduated from Electrical Engineering Universitas Gadjah Mada, Yogyakarta, Indonesia during eight years on Bachelor and Master Degree. He major on Data Communication Error Correction. Wisnu Kartika, S.T., M.Eng.

Copyright © 2017 Universitas Muhammadiyah Yogyakarta - All rights reserved

Journal of Electrical Technology UMY, Vol. 1, No. 3



Fariskha Novi Fauziah was born on October 26th 1994 at Temanggung. She graduated S.ST on Midwifery, Universitas Respati Yogyakarta, Indonesia during four years.

Fariskha Novi Fauziah, S.ST.



Ahmad Syaifudin was born on April 1st 1992 at Ponorogo gradusted from Poltekkes Kemenkes Surabaya during three years.

Ahmad Syaifudin, A.Md. TEM.