Increasing Growth and Yield of Shallot Using Nano Zeolite and Nano Crab Shell Encapsulated NK Fertilizer in Entisols and Inceptisols

10.18196/pt.v10i2.12945

Ratih Kumalasari, Eko Hanudin*, Makruf Nurudin

Department of Soil Science Faculty of Agriculture, Universitas Gadjah Mada Jl. Flora, Bulaksumur, Karang Malang, Caturtunggal, Kec. Depok, Kabupaten Sleman, Daerah Istimewa Yogyakarta 55281

*Corresponding email: <u>ekohanudin@ugm.ac.id</u>

ABSTRACT

Nanotechnology can be used to produce slow-release fertilizers. Zeolite and crab shells are materials that can be used as fertilizer encapsulation. This

study aimed to compare the effects of nano zeolite and crab shells for encapsulation of nitrogen-potassium fertilizers tested on Entisols and Inceptisols soil on the growth and yield of shallots. The research method used a completely randomized design with three factors. The factors were soil type (Entisol and Inceptisol), coating materials (nano-zeolite and nano-crab shell), and NK fertilizer doses (125:50, 250:100, 375:150, and 500:200). The variables observed include initial soil physical and chemical properties, nanoparticle characterization, growth and yield, and agronomic efficiency. Nanoparticles were characterized using SEM and analyzed using Image). The data collected were tested by ANOVA and Tukey. The ball milling method succeeded in producing 91.41% zeolite and 97.50% nano-sized crab shells. Plant height showed that using crab shells as fertilizer encapsulation with a dose of 125:50 gave better results. The yield of crab shells as encapsulation with a dose of 250:100 in inceptisols was better than that in entisols, but the highest agronomic efficiency (EA) was obtained in zeolite treatment as fertilizer encapsulation with a dose of 125:50.

Keywords: Entisol, Inceptisol, Nano crab shell, Nano zeolite, Slow-release.

ABSTRAK

Nanoteknologi dapat digunakan untuk membuat pupuk slow release. Zeolit dan cangkang kepiting merupakan bahan yang dapat dijadikan enkapsulasi. Penelitian ini bertujuan membandingkan pengaruh nano zeolite dan cangkang kepiting sebagai enkapsulasi pupuk nitrogen dan kalium yang diujikan pada tanah Entisols dan Inceptisols terhadap pertumbuhan dan hasil bawang merah. Metode Penelitian menggunakan Rancangan Acak Lengkap 3 Faktor. Faktor 1: Jenis tanah (Entisol dan Inceptisol), faktor 2: Bahan pelapis (nano-zeolit dan nano-cangkang kepiting), faktor 3: dosis NK dengan rasio 125:50, 250:100, 375:150, 500:200. Parameter yang diamati adalah sifat fisika-kimia tanah awal, karakterisasi partikel nano, pertumbuhan dan hasil tanaman serta efisiensi agronomi. Parikel nano dikarakterisasi menggunakan SEM dan dilanjutkan dengan analisis menggunakan Imagel. Data diuji dengan ANOVA dan dilanjutkan Tukey. Metode ballmilling berhasil menjadikan 91.41% zeolit dan 97.50% cangkang kepiting berukuran nano. Tinggi tanaman menunjukkan bahwa penggunaan cangkang kepiting sebagai enkapsulasi pupuk dengan dosis 125:50 memberikan hasil yang lebih baik dibandingkan perlakuan lain. Hasil tanaman pada inceptisol menggunakan cangkang kepiting sebagai enkapsulasi dengan dosis 250:100 lebih baik dari entisol, namun nilai efisiensi agronomi (EA) paling tinggi diperoleh pada zeolit sebagai enkapsulasi pupuk dengan dosis 125:50.

Kata kunci: Entisol, Inseptisol, Nano-cangkang kepiting, Nano-zeolit, Pupuk lepas lambat

INTRODUCTION

Entisols and Inceptisols have the potential to water-holding and storage capacity, high infiltration be used as agricultural land. Entisol has an area of and evaporation, low fertility and organic matter, 3.80 million ha, and Inceptisol has an area of about and low water use efficiency. Entisol also has a low 40.88 million ha in Indonesia. Entisols are soils cation exchange capacity and very low nutrient that have little or no clear horizon development. content, especially nitrogen. Inceptisols are soils Sandy land is one of the soils classified as Entisol. modified from their parent material through a According to Tuhuteru et al., (2019), Entisol is soil formation process that can be distinguished one of the soils with low productivity due to low from entisols. However, they are not sufficient to









total N content of inceptisol is low (0.15-0.42%), way to increase the efficiency of fertilization is to the cation exchange capacity is relatively moder- modify the fertilizer into a slow-release fertilizer so ate (14.1-17.3 cmol (+)/kg), the base saturation is that the nutrients contained in the fertilizer can relatively low (24-29%), and it has a relatively acidic be released gradually according to the time needed pH (Safitri et al., 2018).

high economic value and an increasing consumption level (Burhan & Proyogo, 2019). The level release fertilizer (SRF) was a mechanism for releasof consumption of shallots during 2002-2021 is relatively fluctuating but tends to increase. Shallot consumption in 2017 and 2018 was 2,570 and 2,764 kg/capita/year, respectively. Meanwhile, shallot consumption in 2019 increased to 2,796 kg/capita/year. In 2020 and 2021, the level of shallot consumption was also predicted to increase by <u>2019</u>). Zeolite is a hollow silicate mineral with a 1.18% and 1.28%, respectively. Shallots can grow high cation exchange capacity so that it can exin the lowlands and highlands with an altitude change cations. Crab shells can also manufacture between 0-900 m asl. It indicates that shallots slow-release fertilizers because they have pores that have the potential to be planted in Entisol and can hold nutrients. Zeolite and crab shells can be Inceptisol soils. However, shallots require soils with made nano-sized and then encapsulate fertilizers good drainage and aeration, organic matter, and to become slow-released. According to Noviyanita slightly acidic to normal pH. Thus, it is necessary to (2018), increasing the dose of inorganic fertilizers improve the properties of Entisols and Inceptisols can increase the production of shallots. Hartatik (Syawal et al., 2019). Increasing the efficiency of fertilization can be done, among others, by improving in the gradual release of nutrients. Zeolite that fertilization application techniques and improving the physical and chemical properties of fertilizers through changes in the nutrient solubility system, shape and size of fertilizers, and formulations of fertilizer nutrient levels.

Nano-fertilizers that are very small (1 nm = $10^9 \,\mu\text{m}$) have more reactive properties, which can directly hit the target, and their use only requires small amounts. The ball milling method is a method that is often used to grind the powder to

form horizons needed to form other soil types. The are produced (<u>Piras et al., 2019</u>). In addition, one by the plant. Coating nanomaterials in fertilizers Shallot is one of the commodities with a fairly can slow the release of nutrients in the fertilizer.

> Rugayah et al., (2018) mentioned that slowing nutrients gradually, following the pattern of nutrient absorption by plants, thereby leading to optimal fertilizer absorption by plants. One way to modify fertilizers into slow release is to mix fertilizers and materials with a high cation exchange capacity, such as zeolites (Dubey & Mailapalli, et al., (2020) stated that zeolites could play a role has undergone a change in size to nano is able to increase the efficiency and effectiveness of fertilization on plants because it releases nutrients slowly and is able to reduce fertilizer doses (Lateef et al., 2016). The chitin content in crab shells can be used as an adsorbent to adsorb phosphate, so that crab shells are expected to be able to absorb nutrients in fertilizers, such as nitrogen and potassium, which can then be rereleased for plants.

This research was carried out by converting a nanometer scale. Its working principle depends zeolite and crab shells into nano size with a ball on the energy released due to friction between mill, which were then used to encapsulate NK the ball, the powder, and the operating time. The fertilizers to improve their effectiveness. Fertilizer longer the friction occurs, the finer the particles application was given to shallots in Entisol and

Inceptisol soils. Urea and KCL are water-soluble The milling process was carried out for six hours. fertilizers, so they will easily leach out from the The principle of milling is grinding the materials plant root zone when applied to sandy soil. Those on the surface of balls due to colliding with other causes the low agronomic efficiency of these two balls. The manufacture of nanomaterials is suctypes of fertilizers. Therefore, encapsulation tech- cessful if 70% or more of the particles have a size nology is needed to engineer the two fertilizers of 1-100 nm (Khan et al., 2019). The formulation into slow-release fertilizers. Materials such as zeolite was carried out by mixing urea and KCl with nano and crab shells are widely available and inexpen- zeolite and nano crab shells according to treatment sive, so they are prospective enough to be used as in a ratio of 6:1 (Kottegoda et al., 2017). Mixing nano-materials. This study aimed to compare the was done conventionally using centrifugal force. agronomic effectiveness of NK-SRF encapsulated with nano-zeolite and nano-crab on Shallots in samples of Entisol soil from Kulon Progo beach Entisols and Inceptisols.

MATERIALS AND METHODS

Experimental Design

tal field and Soil Laboratory from September 2020 from Kulon Progo beach sand, and Inceptisol soil to February 2021. This research was arranged in was obtained from Karangsari, Gunung Kidul. a completely randomized design with three treat- Planting was done by immersing all shallot seeds ment factors. The first factor was the types of soils, consisting of Entisol and Inceptisol, the second through a shelf life of ± 3 months and then cut 1/3was the types of nano material, including nano of the ends to break dormancy so that the growth zeolite and nano crab shell, and the third was the is uniform. The treatments were applied after basic doses of NK, which were 125:50, 250:100, 375:150, and 500:200. Each treatment was replicated three times. Soil preparation was carried out by taking when the shallot plants had fallen 50% and turned Entisol soil from Kulon Progo (7.9°67.3'34.9"S 110.18°18.2'60.7"E) and Inceptisol from Gunung Kidul (7°52'20.6"S 110°31'35.1"E) in the tillage Variables Observation layer at a depth of 1-20 cm.

Research Methods

The planting media was prepared by taking sand and Inceptisol soil from the tillage layer at a depth of 1-20 cm. The soil was air-dried, sifted, cleaned from dirt and weeds, and then put into polybags according to the volume of polybags This research was conducted in the experimen- 28.260 dm³/0.28 L. Entisol soil was obtained in the soil. The seeds used have previously gone fertilization (cow manure 20 tons/ha and SP-36 90 kg/ha incubated for 7 days). Harvesting was done yellow (55 days after planting).

The variables observed were soil physical and chemical properties, characterization of nanoparticles, plant height, number of leaves, bulb diam-Material preparation was carried out by prepar- eter, shoot fresh and dry weight, root fresh and dry ing urea-KCl fertilizer, zeolite, and crab shells. Zeo- weight, and bulb fresh and dry weight. Soil physical lite and crab shells were cleaned and then mashed and chemical properties include soil texture, pH, to a size of 100 mesh. Fertilizer was manufactured organic C, organic matter, total N, available P, by making zeolite and crab shells into nano size us- avaible K, CEC, Ca, Mg, Na, and base saturation. ing a ball mill, with a ratio of steel balls, zeolite/crab Soil physical and chemical properties of incubated shells, and water of 500 g: 100 g: 60 ml, respectively. soils were analyzed in the laboratory. Plant height and diameter of bulbs were measured every week, in the soil, if the soil CEC is low, the availability of 65°C for 3-4 days.

Data Analysis

The data collected were analyzed using ANOVA and continued with Tukey's test (HSD) using SAS program to find out the significant differences between treatments. Data from the characterization of nano particles were analyzed using Scanning Electron Microscopy (SEM) followed by analysis using image-I to find out the size of nano particles and the element content of nano particles. The agronomic efficiency was calculated by the formula as follows:

$$AE(\%) = \frac{(Y - Y0)x100\%}{F}$$
(1)

Where, Y = yield of harvested portion of crop with nutrient applied; Y0 = yield without nutrient the base saturation of the Inceptisol extremely low. application; F = amount of nutrient applied.

RESULTS AND DISCUSSION

Soil Physical and Chemical Properties

Based on Table 1, the texture of entisol soil before incubation is categorized as sand with a slightly alkaline pH. The organic C, total N, and available P contents are low, extremely low, and low, respectively. Soils are poor in P minerals, and the management level is still not intensive. Cation exchange capacity (CEC) is low, as well as the levels of Ca, Mg, and Na are categorized as very low to low ratings. Gunawan et al., (2019) stated that sizes are as follows: 1-10, 10-20, 20-100, 100-250, the soil cation exchange capacity (CEC) affects 250-1000, and > 1000 nm, each of which has a

while shoot fresh and dry weight, root fresh and of these cations is also low. This is because base dry weight, and bulb fresh and dry weight were saturation is often directly proportional to cation measured after the harvest. Fresh weight was the exchange capacity (CEC) because it illustrates the weight after harvest. Dry weight was obtained after level of cations present in the soil. The analysis the samples were dried in the oven at a temperature results follow <u>Sutardi (2017)</u>, stating that entisols have a sand texture, granular soil structure, loose consistency, and are very porous so they have low water and fertilizer buffering capacity. The content of organic matter and total N is also relatively low. The available K contained in the entisol is relatively high, related to the soil pH. According to Gunawan et al., (2019), an acidic pH can cause an increase in potassium fixation, resulting in a decrease in the availability of K in the soil.

> Based on Table 1, Inceptisol has a silt loam texture and an acidic pH. The organic C, total N, and available P contents are low, very high, and moderate, respectively. Meanwhile, the cation exchange capacity (CEC) is moderate and directly proportional to cations such as Ca, Na, Mg, and K, which are classified as extremely low, medium, medium, and low, respectively. The cation exchange capacity (CEC) and the low number of base cations make The analysis results were supported by Sudirja et al., (2017), stating that in general, Inceptisols have an acidic pH and high clay content, and the surface layer is easily washed so that it is easy to lose nutrients. The Inceptisol soil of Karangsari, Gunung Kidul is dominated by the silt fraction and has a very high available N content.

Nano Material Characteristics

Table 2 presents the particle size distribution of the zeolite obtained after pounding with steel balls for 6 hours. The proportions of particle the availability of cations such as Ca, Mg and Na percentage of 35.61, 24.09, 31.71, 6.19, 2.40 and

No.	Parameter	Entisol	Inceptisol
1	Texture (USDA)	Sand	Loam
	Sand (%)	91.94 ^s	33.43 ^{sL}
	Silt (%)	4.48 ^s	57.63 ^{sl}
	Clay (%)	3.58 ^s	8.94 ^{sL}
2	pH-H ₂ O (1:5)	7.95 ^{sa}	5.2 ^A
3	рН-КСІ (1:5)	7.70	5.1
4	Organic C (%)	0.33 ^L	1.27 ^L
5	Organic matter (%)	0.56	2.19
6	Total N (%)	0.91 ^{EH}	1.18 ^{EH}
7	Available P (mg kg ⁻¹)	7.07 ^L	10.92 ^M
8	Available K (cmol(+)kg ⁻¹)	0.95 ^H	0.21 ^L
9	CEC (cmol(-)kg ⁻¹)	12.43 ^L	19.95 [™]
10	Available Ca(cmol(+)kg ⁻¹)	0.62 ^{EL}	1.13 ^{EL}
11	Available Mg (cmol(+)kg ⁻¹)	0.11 ^{EL}	1.98 ^M
12	Available Na (cmol(+)kg¹)	0.32 ^L	0.40 ^M
13	Base Saturation (%)	16.04 ^{EL}	18.68 ^{EL}

 Table 1. Physical and chemical properties of Entisols and Inceptisols

Remarks: S=sand, SL=silt loam, SA=slightly alkaline, A=acid, L=low, EL=extremely low, M=medium, H=high, EH=extremely high

0.02%. The total percentage of zeolite size that can be categorized as nano particles (<100 nm) is O, with 56.82%, and Si, with 30.71%, while is 91.41%. While the particle size distribution of crab shells are: 10-20, 20-100, 100-250, 250-1000, and > 1000 nm with each percentage 52.85, 44.72,1.68%, 0.71 and 0.02%. The percentage of total dominated by Si 72.3% and Al 10.68%. In adparticle size of crab shells that can be categorized as nanoparticles (<100 nm) is 97.50%. The best size of materials for plants is 1-100 nm. The splitting of negative charge originating from Si and Al filling the particles into nano size is thought to be caused the center of the tetrahedron of four oxygen atoms. by the collision between the particles and the steel The highest elemental content in nano crab shells ball for 6 hours. This is in line with Subramanian is O, 46.02%, and Ca, 28.01%. Meanwhile, the et al., (2015), mentioning that the synthesis of lowest element content is K, which is 0.06%. This nanoparticles using a physical approach, especially is in line that Ca is the highest elemental content milling using high-energy ball milling can make the found in crab shells, which is 14.96%. The main particle size into nano. Milling for 1, 2, 4, and 6 content in crab shells are calcium and magnesium hours reduced the particle size to 1078, 475, 398, carbonate, chitin, and some proteins. Handayani and 203 respectively. The reduction in size resulted <u>et al., (2019)</u> stated that crab shells contained high in an increase in the surface area to 41, 55, 72, 83, Ca, which could be identified early by the hardand 110 m²g¹, respectively.

The highest elemental content in nano zeolite the lowest element content is Mg, which is 0.62%. This is in line with Estiaty (2015) research results, reporting that the main composition of zeolite is dition, there are also cations such as Na, K, Ca, and Mg, which function as a counterweight to the shell shape.

Diamates (mm)	Nano Zeolite		Nano Crab shell			
Diameter (nm)	Total	%	Total	%		
1-10	1669	35.61	0	0		
10-20	1129	24.09	2448	52.86		
20-100	1486	31.71	2071	44.72		
100-250	290	6.19	78	1.68		
250-1000	112	2.40	33	0.71		
>1000	1	0.02	1	0.02		
	Mean = 39.78 nr	n	Ν	/lean = 30.84 nm		

Table 2. Particle size of Nano Materials

Table 3. Effect of treatments on agronomic traits

Treatments	Plant Height (cm)	Leaf Number	Bulp Number	Bulp Diameter (cm)	Shoot Fresh Weight (g)	Shoot Dry Weight (g)	Root Fresh Weight (g)	Root Dry Weight (g)	Bulb Fresh Weight (g)	Bulb Dry Weight (g)	Yield (kg/ha)
Soil Types											
Entisol	21.75 b	15.47 b	8.45 b	11.21 b	6.29 b	0.47 b	1.70 b	0.12 b	11.97 b	1.44 b	1685 b
Inceptisol	28.37 a	24.93 a	12.97 a	17.35 a	20.27 a	1.42 a	3.09 a	0.41 a	38.70 a	1.80 a	5450 a
Nano Materials											
Zeolite	24.98 p	22.20 p	10.97 p	14.44 p	13.72 p	0.99 p	2.13 x	0.22 x	24.80 p	1.56 p	3490 p
Crab Shell	25.14 p	18.20 q	10.45 p	14.12 p	12.69 p	0.90 p	2.66 x	0.31 x	25.90 p	1.67 p	3636 p
NK doses											
0 (blanko)	24.55 x	17.58 x	8.97 x	10.69 y	8.35 x	0.68 x	1.28 x	0.15 x	17.80 y	1.31 x	2506 y
125:50	27.67 x	18.00 x	10.75 x	15.81 x	14.08 x	0.96 xy	2.26 x	0.21 x	28.73 x	1.61 x	4046 x
250:100	24.32 x	20.58 x	12 x	14.85 x	15.78 x	1.14 x	3.155 x	0.35 x	30.57 x	1.81 x	4305
375:150	24.75 x	22.67 x	10.67 x	15.15 x	13.96 x	0.09 xy	2.70 x	0.34 x	23 xy	1.67 x	3238xy
500:200	24.01 x	22.17 x	11.17 x	14.90 x	13.87 x	1.03 xy	2.59 x	0.28 x	26.60 xy	1.68x	3745xy
Soil> <nano> <nk dose<="" td=""><td>(-)</td><td>(-)</td><td>(-)</td><td>(-)</td><td>(-)</td><td>(-)</td><td>(-)</td><td>(-)</td><td>(-)</td><td>(-)</td><td>(-)</td></nk></nano>	(-)	(-)	(-)	(-)	(-)	(-)	(-)	(-)	(-)	(-)	(-)
CV (%)	21.24	36.66	31.12	14.87	24.58	37.37	30.78	14.73	34.45	43.99	34.46

Plant Height (cm)

Based on Figure 1, there was an increase in plant height from the first week to the seventh week. The decrease in plant height at week 8 was caused by the plant starting to fall. Shallot plants ready to be harvested have the characteristics of a yellowing crown, and the plant begins to fall. The combination of treatments with the highest average plant height was the treatment of shallots grown in Inceptisol soil using nano crab shell coated fertilizer with a dose of 125:50 (Table 1). The best shallots height reached 35 cm, according to the height of shallots in general between 1-50 cm depending on the variety. This treatment had a better plant height than the conventional treatment, producing a plant height of less than 30 cm. This is thought to be caused by nano fertilizer with the right dose, which can increase Inceptisol's ability to increase the growth of shallot plants. Khan et al., (2021) we propose macronutrients incorporated slowrelease based nano-fertilizer using nanozeolite as a carrier. A simple chemical approach was used

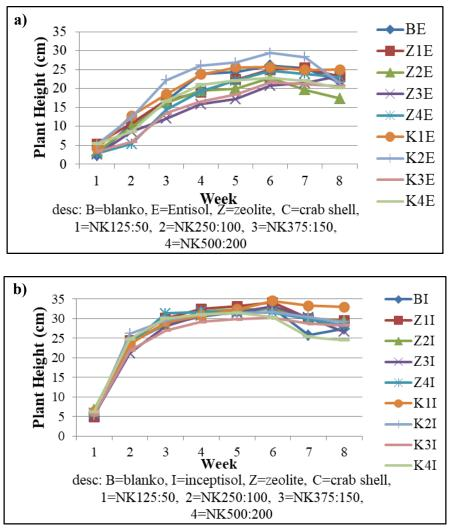


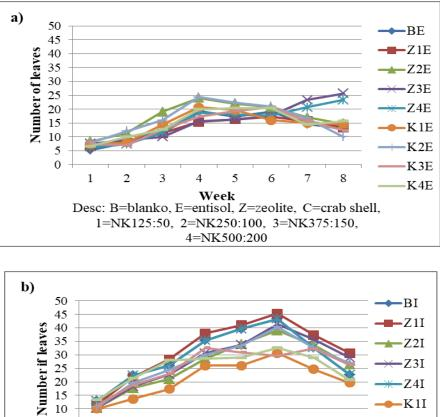
Figure 1. Plant Height as affected by NK-Z and NK-C in (a) Entisols and (b) Inceptisols

to synthesis the proposed nanozeolite composite for each treatment increased every week. However, long time.

Number of Leaves

coated fertilizer at a dose of 125:50 had the highest ventional treatment, producing less than 30 leaves. average number of leaves. The number of leaves In general, nano zeolite has advantages compared

fertilizer (NZCF) stated that nano fertilizer was a there was a decrease in the number of leaves in the nano-sized fertilizer containing nanoparticles and last week. The shallot that is ready to be harvested nutrient encapsulation, capable of releasing micro begins to fall, and the leaves turn yellow until they and macronutrients targeted at plants. Nanomateri- are almost wilted. The highest number of leaves als can be used to hold nutrients for plants for a was observed in the combination of Inceptisol treatment and zeolite coated fertilizer at a dose of 125:50 (Table 1), proving that nano fertilizers can increase plant growth by controlling the release of Based on Table 1, each treatment did not show nutrients so that they are available according to to significant results. Based on Figure 2, the combina- plant needs. The highest number of leaves reached tion of Inceptisol soil treatment with nano zeolite 45 strands; this treatment was better than the con-



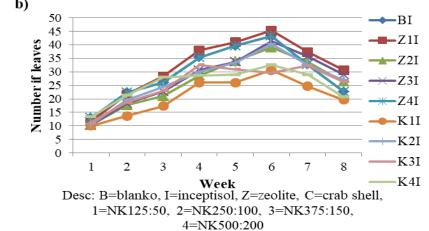


Figure 2. Number of leaves as affected by NK-Z and NK-C in (a) Entisols and (b) Inceptisols

to zeolite. Zeolite modified to nano size has a high use of nano zeolite as a coating can affect the yield retention capacity of the soil (Khan et al., 2021).

Number of Bulbs

Based on Table 1, the highest average number of bulbs was found in the combination of Inceptisol treatment and nano zeolite coated fertilizer at a dose of 250:100. The highest number of bulbs reached 15 bulbs, and this treatment was better compared to the conventional treatment, which produced less than 6-7 bulbs. This proves that the

surface area, mesoporous structure, and higher of shallots. Coatings using nanomaterials can connutrient loading capacity. Using nanomaterials trol nutrient output so that nutrients remain availin slow-release fertilizers can increase the nutrient able according to plant needs during the planting period. The research results of Khan et al., (2021) also showed that using nano zeolite fertilizers could improve the soil's physical, chemical, and biological properties to increase plant growth and yield. Nano zeolite can release nutrients for a longer period when compared to conventional fertilizers, thereby reducing nutrient leaching (Lateef et al., 2016).

> The average number of bulbs in Inceptisol was better than in Entisol, proving that Inceptisol had more favorable physical and chemical properties

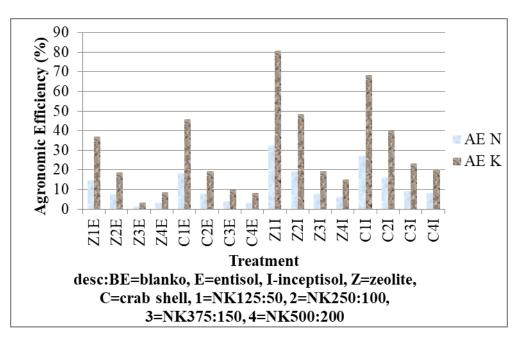


Figure 3. Agronomic Efficiency of NK-Z and NK-C

for plants. Fertilization at the appropriate dose can improve the physical and chemical properties of the soil. <u>Napitulu & Winarto (2010)</u> stated that the use of N fertilizer at a dose of 250 kg/ha and K fertilizer at 100 kg/ha was estimated to be able to increase the quantity and quality of shallot crop yields.

Bulb Diameter (mm)

Based on Table 1, the highest value of bulb diameter was found in the combination of Inceptisol treatment and nano zeolite coated fertilizer at a dose of 125:50. The highest value of bulb diameter reached 19 mm, and this treatment was better compared to the conventional treatment, which produced bulb diameter of less than 6 mm. This result shows that nano zeolite can control the nutrient output according to the plant's needs during the growing period. Yuvaraj & Subramanian (2018) mentioned that modification of fertilizer with nano zeolite could reduce fertilizer loss due to evaporation and leaching. Zeolites could retain nutrients in the root zone, which could be released according to plant needs.

Shoot Fresh Weight (g)

The combination of Inceptisol treatment and nano zeolite coated fertilizer at a dose of 250:100 had the highest average fresh weight of shoots compared to other treatments (Table 1). The highest shoot fresh weight reached 29 g, which was better than the conventional treatment, producing a fresh shoot weight of less than 6 g. Nano zeolite can control the release of nutrients properly to fit the needs of plants. Based on the analysis of the physical and chemical properties of the soil, Inceptisol has more favorable properties for plant growth and development than Entisol. The change of particles to nano size can increase the surface area and the number of pores to increase the ability to hold nutrients. The surface area of zeolite can be increased by ball milling. Ball milling is a top-down approach to reduce the size of the zeolite so as to increase absorption. Cations such as NH⁴⁺ and K⁺ can be adsorbed and desorbed slowly according to plant needs. Nano zeolite has a negative charge that is able to absorb cations and then release them regularly and stably. This process will produce nano

fertilizer formulations that help regulate the release and nutrients, such as P and K, so that nutrients of nutrients, increase fertilization efficiency, and can be available to plants. The higher the dose of prevent environmental harm (Yuvaraj and Subra- fertilizer given to plants, the more nano crab shells <u>manian, 2018</u>).

plant growth and yield. The research results by by plant roots (Rais et al., 2017). Napitulu & Winarto (2010) showed that applying N fertilizer at a dose of 250 kg/ha and K fertilizer at a dose of 100 kg/ha could increase the growth and yield of shallots.

Shoot Dry Weight (g)

The combination of Inceptisol treatment and nano zeolite coated fertilizer at a dose of 250:100 had a higher average shoot dry weight compared to other treatments (Table 1). The highest shoot dry weight reached 1.82 g, and this treatment was better compared to the conventional treatment, which produced shoot dry weight of less than 0.45 g. The shoot dry weight is related to the fresh shoot weight, in which the dry shoot weight shows the absolute weight of the plant canopy. In harmony with the fresh shoot weight, the average shoot dry weight in the treatment combination proved that hold nutrients and is not easily released into the the nutrients were well absorbed, thereby increasing the yield of shallots. The use of nano zeolite as a fertilizer coating was proven to be able to provide it shows that crab shells contain elements such as plant nutrient needs during the growing period. Root Fresh Weight (g)

The highest fresh root weight was found in the combination of Inceptisol treatment using nano crab shell coated fertilizer at a dose of 375:150. The highest root fresh weight reached 5.56 g, which was better than the conventional treatment, producing a fresh root weight of less than 1.20 g. This is thought to be caused by the influence of crab shells as a coating, which is able to hold nutrients so they are not released directly into the environment. In addition, crab shells can chelate metals in the soil to prevent interactions between metals

were given. This then increases the availability of The elements N and K are very important in nutrients in the soil and increases nutrient uptake

Root Dry Weight (g)

The combination of Inceptisol treatment and nano crab shell coated fertilizer at a dose of 375:150 had maximum root dry weight compared to other treatments (Table 1). The highest root dry weight reached 0.88 g, and this treatment was better compared to the conventional treatment, which produced root dry weight of less than 0.12 g. In accordance with the fresh weight of the roots, the combination of treatments with the highest dry weight of roots proved that the highest accumulation of organic compounds in the roots was found in the combination of Inceptisol and nano crab shell coated fertilizer at a dose of 375:150. Modifying crab shells into nano size can also increase the surface area and pore density so that it can environment. In addition, based on the analysis of the elemental content contained in crab shells, Ca, C, and Na, which can increase plant growth and yield.

Bulb Fresh Weight (g)

The highest value of fresh bulb weight was found in the combination of Inceptisol and nano zeolite coated fertilizer at a dose of 250:100 (Table 1). The maximum bulb fresh weight reached 49.78 g, and this treatment was better compared to the conventional treatment, which produced bulb fresh weight of less than 9.31 g. In addition to affecting plant growth, the use of nano zeolite coated fertilizer also affects the yield of shallots.

The quality of the bulb is related to the formation yields influence agronomic efficiency. Inceptisols of the canopy. N element helps in the formation were proven to have more favorable soil physical of the canopy, and the K element helps the process and chemical properties for the growth and yield of translocation of photosynthate products to be of shallots compared to Entisols. Application of better so that the quality of the bulb produced is fertilizer that has been coated using zeolite allows also better (Prasetya et al., 2015). Zeolite formula- nutrient output to be well controlled. Yuvaraj & tion into nano fertilizer can increase the efficiency <u>Subramanian (2020)</u> stated that fertilizers coated of N and K fertilization in plants. The slow release with nanomaterials could increase nutrient absorpof nutrients is able to provide nutrients during the tion, increase soil fertility, and reduce fertilizer growing period according to the period needed by toxicity. Nano zeolite is able to carry nitrogen, the plant.

Bulb Dry Weight (g)

tisol and nano zeolite coated fertilizer at a dose nano zeolite coated fertilizer is able to provide nuof 250:100 had higher bulb dry weight compared trients longer than conventional fertilizers, which to other treatments. The highest bulb dry weight can provide nutrients only for 10-12 days. The best reached 8.95 g, and this treatment was better result, which is at a dose of 125:50, is in line with compared to the conventional treatment, which the research of Napitulu & Winarto (2010), statproduced bulb dry weight of less than 1.36 g. Bulb ing that N at a dose pf 250 kg/ha and K at a dose dry weight is the absolute weight of the tubers, of 100 kg/ha gave the best results on uncoated which is also related to the bulb fresh weight. shallots, thus allowing the use of smaller doses of The combination of treatments with the highest fertilizers with coatings. bulb dry weight was in line with the combination of treatments with the highest bulb fresh weight **CONCLUSIONS** (Table 1). Fertilization can improve the quality of Inceptisol's physical and chemical properties, which are beneficial for plants. Modification of zeolite into nano size was also proven to be able to increase the ability of zeolite to hold nutrients better than the previous size so as to control the release of nutrients better as well.

Agronomic Efficiency (%)

value was found in the combination of Inceptisol 125:50 and 250:100 obtained the highest yields, of 125:50. This result proves that nano zeolite is able to hold nutrients well and release it according to plant needs during the growing period. Crop

phosphorus, potassium, and micronutrients in fertilizers so as to increase plant productivity. The use of zeolite in nano-tech fertilizers can provide Based on Table 1, the combination of Incep- nutrients to plants for 50 days. This shows that

Treatments of soil types, encapsulation materials, and doses of NK fertilizer did not significantly affect the agronomic traits of shallot plants. These plants grew well and produced better yields in inceptisols than in entisols. The types of encapsulation material and NK doses had no significant effect. Although not statistically significant, the shallot yield produced by nano crab shell coated NK treatment was better than that produced by Based on Figure 3, the best agronomic effectivity nano zeolite coated NK. NK doses with a ratio of and fertilizer coated with nano zeolite at a dose but the highest agronomic efficiency (EA) was obtained in nano zeolite coated NK at a dose of 125:50.

ACKNOWLEDGMENTS

The authors thank Universitas Gadjah Mada and Universitas Muhammadiyah Yogyakarta for providing facilities and suggestions. Gratitudes are also expressed to Universitas Gadjah Mada for providing budget and facilities within the framework of the Final project recognition.

REFERENCES

- Burhan, B., & Proyogo, R. (2019). Pengaruh Komposisi Kompos Baglog Terhadap Pertumbuhan dan Hasil Tanaman Bawang Merah (Allium ascalonicum L.). Jurnal Penelitian Pertanian Terapan, 18(2), 73. <u>https://doi.org/10.25181/jppt.v18i2.1068</u>
- Dubey, A., & Mailapalli, D. R. (2019). Zeolite coated urea fertilizer using different binders: Fabrication, material properties and nitrogen release studies. *Environmental Technology & Innovation*, 16, 100452. <u>https://doi.org/10.1016/j.eti.2019.100452</u>
- Estiaty, L. M. (2015). Sintesis Dan Karakterisasi Zeolit-Tio2 Dari Zeolit Alam Termodifikasi. *Heiyon Journal*. 11, 181–190.
- Gunawan, G., Wijayanto, N., & Budi, S. W. (2019). Karakteristik Sifat Kimia Tanah dan Status Kesuburan Tanah pada Agroforestri Tanaman Sayuran Berbasis Eucalyptus Sp. Journal of Tropical Silviculture, 10(2), 63–69. <u>https://doi.org/10.29244/jsiltrop.10.2.63-69</u>
- Handayani, L., Zuhrayani, R., Thaib, A., & Raihanum. (2019). Karakteristik Kimia Tepung Cangkang Kepiting. *Proceedings of Semni Unaya, Aceh*, Vol. 3, No. 1:112–116.
- Hartatik, W., Mardliyati, E., Wibowo, H., Sukarto, A., & Yusron. (2020). Formulasi dan Pola Kelarutan N Pupuk Urea-Zeolit Lepas Lambat. Jurnal Tanah dan Iklim. 44, 61-61. <u>http://dx.doi.</u> org/10.21082/jti.v44n1.2020.61-70
- Khan, I., Saeed, K., & Khan, I. (2019). Nanoparticles: Properties, applications and toxicities. *Arabian Journal of Chemistry*, 12(7), 908–931. <u>https://doi.org/10.1016/j.arabjc.2017.05.011</u>
- Khan, M. Z. H., Islam, M. R., Nahar, N., Al-Mamun, M. R., Khan, M. A. S., & Matin, M. A. (2021). Synthesis and characterization of nanozeolite based composite fertilizer for sustainable release and use efficiency of nutrients. *Heliyon*, 7(1), e06091. <u>https:// doi.org/10.1016/j.heliyon.2021.e06091</u>
- Kottegoda, N., Sandaruwan, C., Priyadarshana, G., Siriwardhana, A., Rathnayake, U. A., Berugoda Arachchige, D. M., Kumarasinghe, A. R., Dahanayake, D., Karunaratne, V., & Amaratunga, G. A. J. (2017). Urea-Hydroxyapatite Nanohybrids for Slow Release of Nitrogen. ACS Nano, 11(2), 1214–1221. <u>https:// doi.org/10.1021/acsnano.6b07781</u>
- Lateef, A., Nazir, R., Jamil, N., Alam, S., Shah, R., Khan, M. N., & Saleem, M. (2016). Synthesis and characterization of zeolite based nano-composite: An environment friendly slow release fertilizer. *Microporous and Mesoporous Materials*, 232, 174–183. <u>https://doi.org/10.1016/j.micromeso.2016.06.020</u>
- Napitulu, D., & Winarto, L. (2010). Pengaruh Pemberian Pupuk N dan K terhadap Pertumbuhan dan Produksi Bawang Merah. Jurnal Hortikultura, 20(1), 27–35.

- Noviyanita, W. I. (2018). Uji Efektivitas Pupuk Organik Pada Budidaya Bawang Merah (Allium ascalonicum L.). Jurnal Produksi Tanaman. 6(4), 7.
- Piras, C. C., Fernández-Prieto, S., & De Borggraeve, W. M. (2019). Ball milling: A green technology for the preparation and functionalisation of nanocellulose derivatives. *Nanoscale Advances*, 1(3), 937–947. <u>https://doi.org/10.1039/C8NA00238</u>
- Prasetya, A., Mawarni, L., & Ginting, J. (2015). Respon Bawang Merah (Allium ascalonicum L.) Varietas Medan Pada Tanah Terkena Debu Vulkanik dengan Pemberian Bahan Organik. Jurnal Agroekoteknologi Universitas Sumatra Utara, 3(2), 476-482.
- Rais, M., Lubis, A., & Supriyadi. (2017). Pengaruh Cangkang Kepiting terhadap pH Tanah dan Al-dd pada Tanah Ultisol. Jurnal Online Agroekoteknologi, 5(1), 138–143.
- Rugayah, Hermida, L., Ginting, Y. C., Agustian, J., & Agsya, M. P. (2018). Uji Aplikasi Berbagai Jenis Pupuk Urea Lepas Lambat (Slow Release Urea) Terhadap Pertumbuhan Tanaman Kailan (Brassica oleraceae L.). Proceedings Semnas SINTA FT UNILA, Bandar Lampung, 1(8), 42-28.
- Safitri, L., Suryanti, S., Kautsar, V., Kurniawan, A., & Santiabudi, F. (2018). Study of oil palm root architecture with variation of crop stage and soil type vulnerable to drought. *IOP Conference Series: Earth and Environmental Science*, 141, 012031. <u>https://doi.org/10.1088/1755-1315/141/1/012031</u>
- Subramanian, K. S., Manikandan, A., Thirunavukkarasu, M., & Rahale, C. S. (2015). Nano-fertilizers for Balanced Crop Nutrition. Nanotechnologies in Food and Agriculture (pp. 69–80). Springer International Publishing. <u>https://doi.org/10.1007/978-3-319-14024-7_3</u>
- Sudirja, R., Joy, B., Yuniarti, A., Trinurani, E., & Mulyani, O. (2017). Beberapa Sifat Kimia Tanah Inceptisol dan Hasil Kedelai (Glycine max L.) Akibat Pemberian Bahan Amelioran. Prosiding Seminar Hasil Penelitian Tanaman Aneka Kacang dan Umbi, Maluku, 8.
- Sutardi. (2017). Kajian Minus One Test Dan Kesuburan Lahan Pasir Untuk Budidaya Tanaman Bawang Merah. Jurnal Pengkajian dan Pengembangan Teknologi Pertanian, 20(1), 25. <u>http://dx.doi.</u> org/10.21082/jpptp.v20n1.2017.p25-34
- Syawal, Y., Marlina, & Kunianingsih, A. (2019). Budidaya Tanaman Bawang Merah (Allium Cepa L.) Dalam Polybag Dengan Memanfaatkan Kompos Tandan Kosong Kelapa Sawit (Tkks) Pada Tanaman Bawang Merah. Jurnal Pengabdian Sriwijaya, 7(1), 671–677. <u>https://doi.org/10.37061/jps.v7i1.7530</u>
- Tuhuteru, S., Sulistyaningsih, E., & Wibowo, D. A. (2019). Aplikasi Plant Growth Promoting Rhizobacteria dalam Meningkatkan Produktivitas Bawang Merah di Lahan Pasir Pantai. Jurnal Agronomi Indonesia (Indonesian Journal of Agronomy), 47(1), 53–60. https://doi.org/10.24831/jai.v47i1.22271
- Yuvaraj, M., & Sevathapandian Subramanian, K. (2020). Novel Slow Release Nanocomposite Fertilizers. Nanotechnology and the Environment. <u>https://doi.org/10.5772/intechopen.93267</u>
- Yuvaraj, M., & Subramanian, K. S. (2018). Development of slow release Zn fertilizer using nano-zeolite as carrier. *Journal of Plant Nutrition*, 41(3), 311–320. <u>https://doi.org/10.1080/01</u> <u>904167.2017.1381729</u>